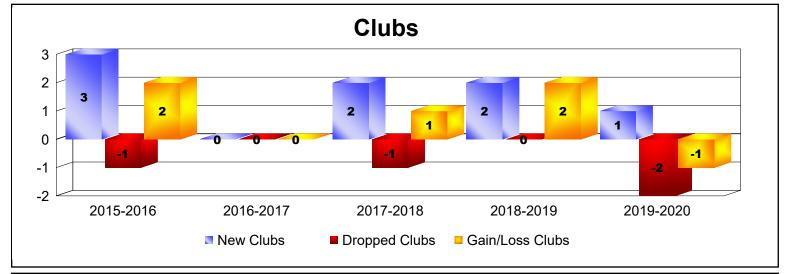
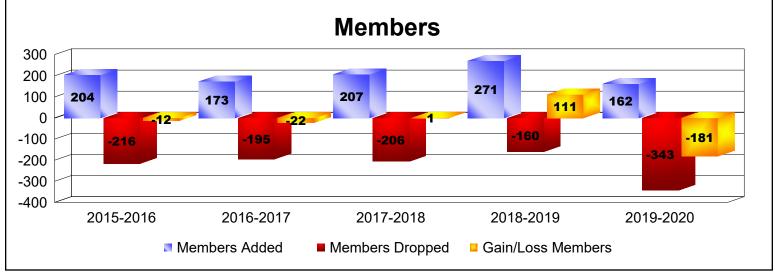
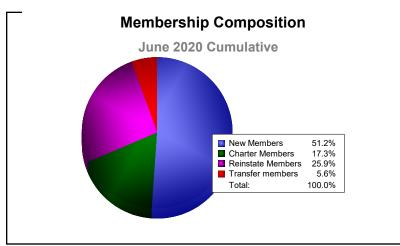
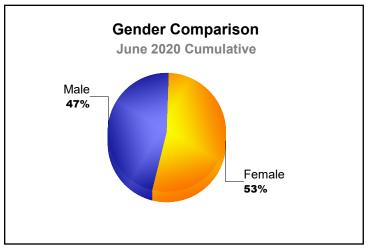
District 310 A1 As of June 2020 Cumulative

Year	New Clubs	Dropped Clubs	Gain/ Loss Clubs	New Members	Charter Members	Reinstate Members	Transfer Members	Total Member Added	Total Members Dropped	Gain/ Loss Members
2015-2016	3	-1	2	91	95	16	2	204	-216	-12
2016-2017	0	0	0	145	8	14	6	173	-195	-22
2017-2018	2	-1	1	122	74	4	7	207	-206	1
2018-2019	2	0	2	197	62	5	7	271	-160	111
2019-2020	1	-2	-1	83	28	42	9	162	-343	-181
Average	2	-1	1	128	53	16	6	203	-224	-21









MBR0065 Page 1 of 1 7/7/2020 3:47:02AM